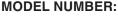


SELECTRONIC® SENSOR OPERATED,

CONCEALED URINAL FLUSH VALVE, 1.0 GPF WITH WALL BOX, BACK SPUD



☐ 6063.511.007 DC Powered, 1.0 gpf CR-P2 lithium battery included FRONT ACCESS

Fully Mechanical Manual Override Vandal-Resistant Stainless Steel Wall Box

☐ 6062.510.007 Plug-In AC Powered, 1.0 gpf SAME AS ABOVE

Class 2 UL certified plug-in AC power supply included.

Universal input voltage: 100 - 240 VAC, 50/60 Hz.

☐ 6061.510.007 Multi-AC Powered, 1.0 gpf SAME AS ABOVE

10' Extension cable and Y-connector included One transformer can power up to 15 faucets and/ or flush valves in a daisy chain configuration.

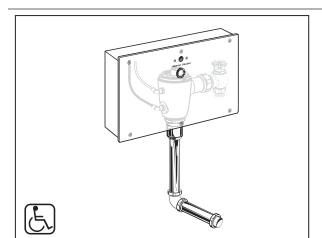
POWER SUPPLY NOT INCLUDED

OPERATING PRESSURE:

20 psi (flowing) - 80 psi (static)

FLOW REQUIREMENT:

10 gpm (37.9 L/min.)



GENERAL DESCRIPTION:

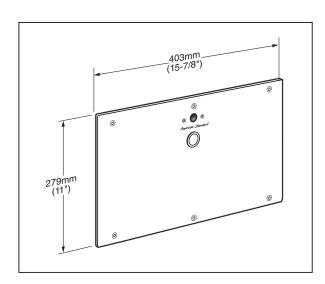
Concealed, Sensor Operated Selectronic® Flush Valve (Front Access) for 3/4" back spud urinal.

PRODUCT FEATURES:

- Pressure Compensation feature ensures accurate flush volume regardless of inlet water pressure
- **Self-Cleaning Piston** with integral wiper spring significantly reduces clogging and maintenance.
- Selectronic® Proximity System with universal sensor provides hygienic, "hands free" operation
- State-of-the-Art Electronics prevent ghost flushing
- Dezincification Resistant semi-red brass alloy
- Fully Mechanical Manual Override Button can flush the valve without power
- Fail-Safe: Valve automatically closes upon loss of power or water pressure and does not need to be reset
- Adjustable Sanitary Flush cleans the fixture & maintains the trap seal.
- Stadium Feature: Valve automatically switches to water savings mode during periods of heavy usage
- Chemical resistant EPDM Seals for extended life
- Adjustable tailpiece for rough-in flexibility
- Can be installed left or right handed
- All exposed parts are chrome-plated

INCLUDES:

- 3/4" I.P.S. angle stop with back-flow protection and hand wheel
- 3/4" Sweat solder adapter
- 3/4" Vacuum breaker with spud coupling and flange



RECOMMENDED SPECIFICATION:

Electronic, sensor activated flush valve for 3/4" back spud urinal shall feature self-cleaning piston valve with integral wiperspring in refill orifice to prevent clogging. Shall feature a fully mechanical manual override that can flush the valve without power. Shall also feature a semi-red brass valve body and vandal-resistant stainless steel wall box that includes the sensor and manual override button. Includes angle stop with back-flow protection and hand wheel. Sweat solder adapter and vacuum breaker also included. Must be installed and maintained from the front. 1.0 gpf / 3.8 Lpf. Flush Valve shall be American Standard Model # 606_51_.007.

© 2016 AS America Inc. L23 Revised (5/16)

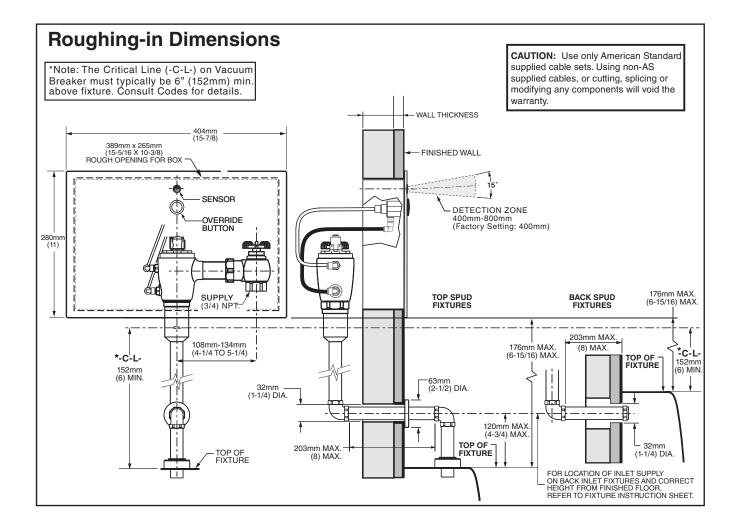


SELECTRONIC® SENSOR OPERATED,

CONCEALED URINAL FLUSH VALVE, 1.0 GPF WITH WALL BOX, BACK SPUD

LISTINGS:

- ASSE 1037
- ANSI/ASME A112.19.2
- ADA Compliant



PART OF LIXIL

© 2016 AS America Inc.

Revised (5/16)